

Research and Information Service Briefing Paper

Paper 001/19

11 February 2019

NIAR 019-19

Michael Potter

Who Runs Northern Ireland? A Summary of Statistics Relating to Gender and Power in 2019

1 Introduction

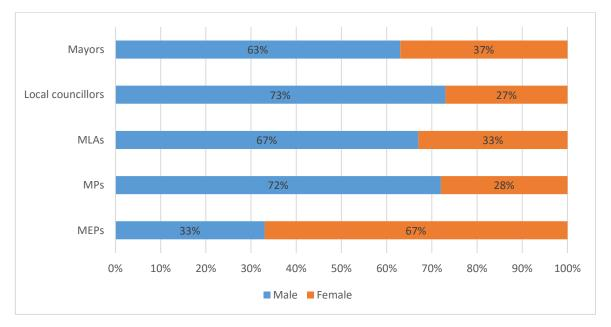
This Briefing Paper is prepared to update the paper *Who Runs Northern Ireland? A Summary of Statistics Relating to Gender and Power* in 2014¹. The paper summarises statistics on gender representation in decision-making positions in Northern Ireland.

The statistics are set out in simplified tables to offer an at-a-glance view of gender and power in Northern Ireland.

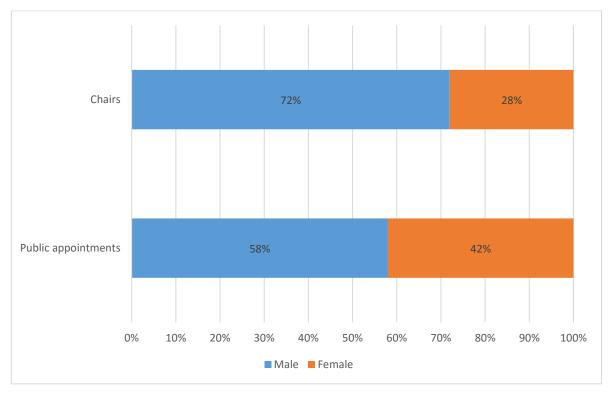
¹ Research and Information Service Briefing Paper 79/14 Who Runs Northern Ireland? A Summary of Statistics Relating to Gender and Power, 19 June 2014: <u>http://www.niassembly.gov.uk/globalassets/documents/raise/publications/2014/assembly_exec_review/7914.pdf</u>.

2 Gender Statistics for Northern Ireland

Politics²

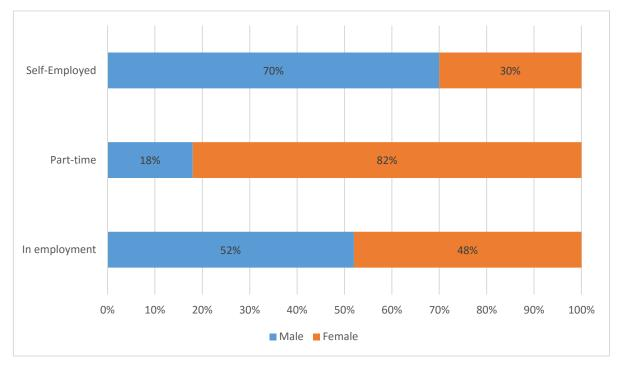


Public Appointments³



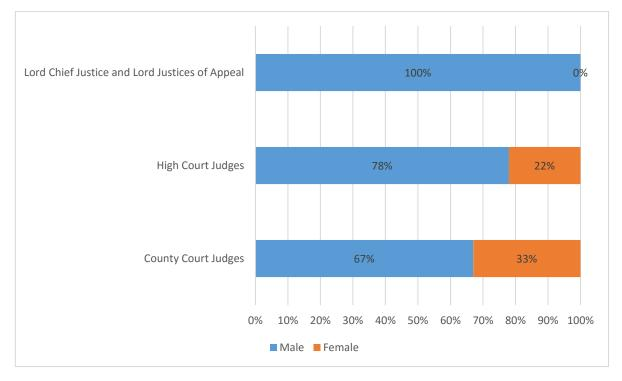
² Figures from the relevant legislature and council websites 4 February 2019.

³ Figures as of 31 March 2017, Executive Office (2018), *Public Appointments: Annual Report for Northern Ireland, 2016/17:* <u>https://www.executiveoffice-ni.gov.uk/publications/public-appointments-annual-report-201617</u>.



Employment⁴

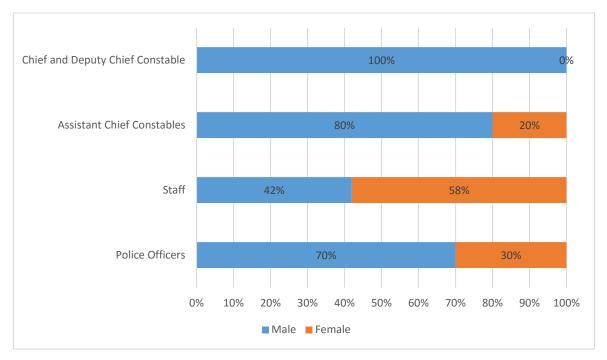
Senior Judiciary⁵



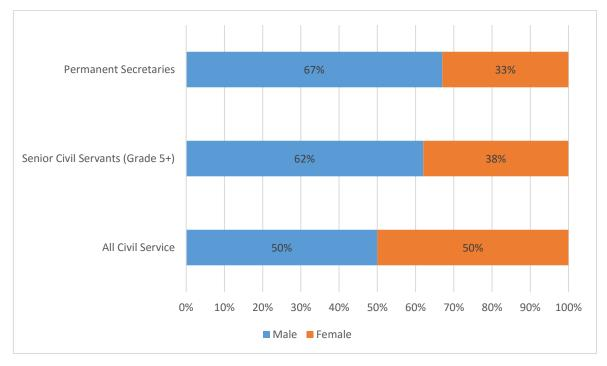
⁴ From Northern Ireland Statistics and Research Agency (2018), *Women in Northern Ireland 2018*: <u>https://www.nisra.gov.uk/news/women-northern-ireland-2018</u>.

⁵ Figures as at 7 January 2019, 'Judiciary of Northern Ireland', Judiciary NI: <u>https://judiciaryni.uk/about-judiciary/judicial-</u> <u>members</u>.

Police⁶

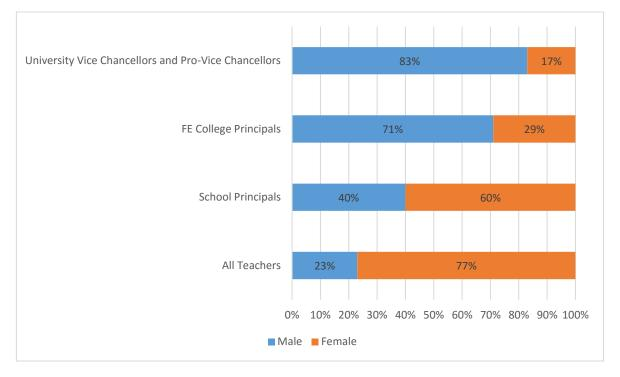


Civil Service⁷



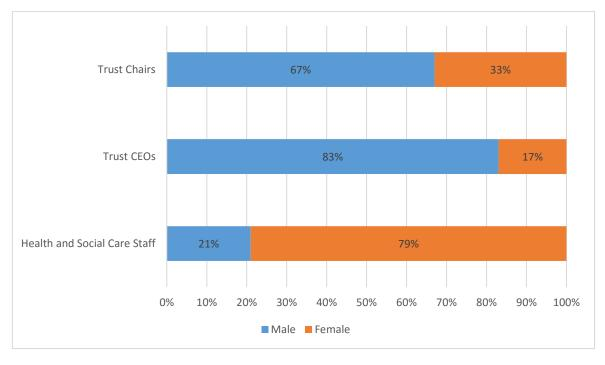
⁶ From 'Workforce Composition Figures' 1 October 2018 and 'Our Leadership' pages, PSNI website, accessed 4 February 2019: <u>https://www.psni.police.uk/inside-psni/Statistics/workforce-composition-statistics/, https://www.psni.police.uk/inside-psni/our-leadership/.</u>

⁷ Department of Finance (2018), Equality Statistics for the Northern Ireland Civil Service: <u>https://www.nisra.gov.uk/publications/equality-statistics-northern-ireland-civil-service-2018</u>; Permanent Secretaries from Department websites accessed 4 February 2019.



Education⁸

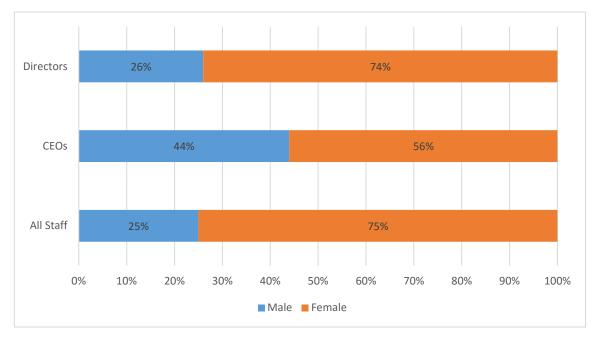
Health⁹



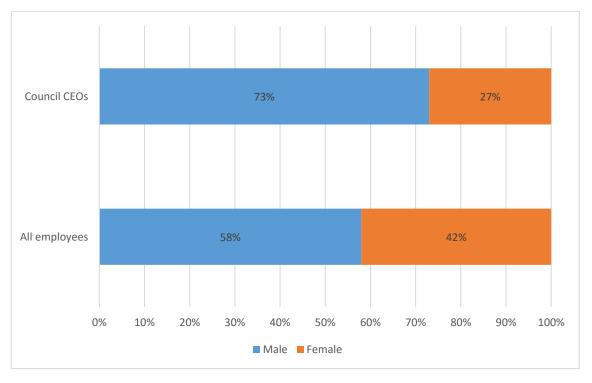
⁸ Department of Education (2018), *Teacher Workforce Statistics in Grant-Aided Schools in Northern Ireland 2017/18*: <u>https://www.education-ni.gov.uk/publications/teacher-workforce-statistics-201718</u>; FE College and university data from college and university websites, accessed 4 February 2019.

⁹ HSC Trust data from Trust websites, accessed 4 February 2019; workforce data from Department of Health (2018), *Northern Ireland health and social care Workforce Census March 2018*: <u>https://www.health-ni.gov.uk/publications/northern-ireland-health-and-social-care-workforce-census-march-2018</u>.

Third Sector¹⁰



Local Government¹¹



¹⁰ Figures from Northern Ireland Council for Voluntary Action (2014), *State of the Sector*, <u>http://www.nicva.org/article/state-of-the-sector-profiles-the-vcse-workforce</u>.

¹¹ Equality Commission for Northern Ireland (2016), Fair Employment Monitoring Report No 27: <u>https://www.equalityni.org/Delivering-Equality/Addressing-inequality/Employment/Monitoring-Report-27/Fair-Employment-Monitoring-Report-27/Fair-27/Fair-27/Fair-27/Fair-27/Fair-27/Fair-27/Fair-27/Fair-27/Fair-2</u>